# **Student Achievement Measure Report**

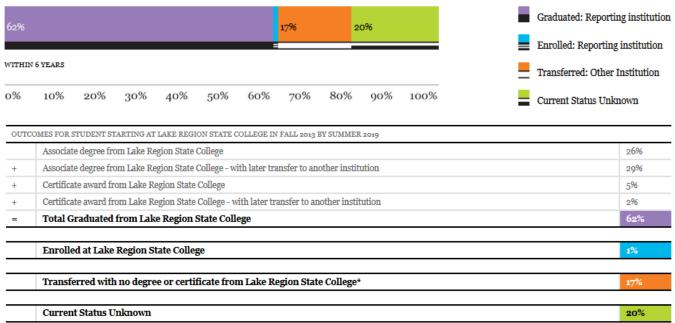
Fall 2013 Cohort

Submitted by Brandi Nelson

#### **SAM Results**

### First-time-at-Institution, All students

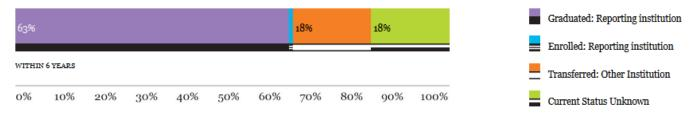
LRSC reported 229 students in this cohort. Of those 229 students, 141 graduated, 2 are still enrolled, 40 transferred with no degree from LRSC, and 46 did not earn a degree nor did they transfer (current status unknown).



<sup>\*</sup> Students who transferred may have subsequently earned a degree or award or be still enrolled; their status is not tracked after their transfer from Lake Region State College.

#### First-time-at-Institution, Full-time students

LRSC reported 201 students in this cohort. Of those 201 students, 127 graduated, 2 were still enrolled, 37 transferred with no degree from LRSC, and 35 did not earn a degree nor did they transfer (current status unknown).

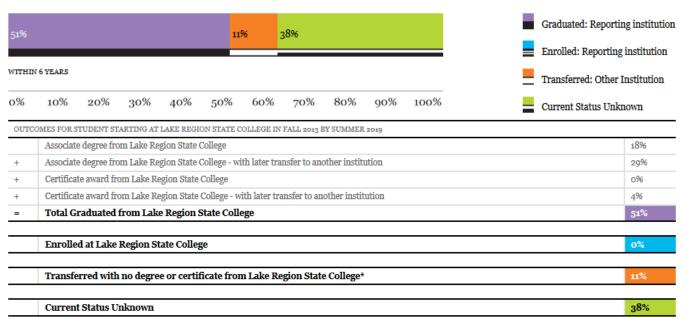


	Associate degree from Lake Region State College	27-
	Associate degree from Lake Region State College - with later transfer to another institution	29
+	Certificate award from Lake Region State College	5%
+	Certificate award from Lake Region State College - with later transfer to another institution	2%
-	Total Graduated from Lake Region State College	63
	Enrolled at Lake Region State College	1%

<sup>\*</sup> Students who transferred may have subsequently earned a degree or award or be still enrolled; their status is not tracked after their transfer from Lake Region State College.

#### First-time-at-Institution, Part-time students

LRSC reported 28 students in this cohort. Of those 28 students, 14 graduated, 0 are still enrolled, 3 transferred with no degree from LRSC, and 11 did not earn a degree nor did they transfer (current status unknown).



<sup>\*</sup> Students who transferred may have subsequently earned a degree or award or be still enrolled; their status is not tracked after their transfer from Lake Region State College.

## Year-to-Year Comparison, All students

Cohort	Total Students	Graduated	Enrolled	Transferred	Unknown
Fall 2013	229	62%	1%	17%	20%
Fall 2012	236	51%	0%	29%	20%
Fall 2011	249	58%	1%	24%	17%
Fall 2010	241	52%	0%	23%	25%
Fall 2009	235	55%	0%	26%	19%
Fall 2008	219	52%	1%	36%	11%

